




It's time

Dennis E. Dahlen, CPA, MBA, FHFMA CFO, Mayo Clinic 2023-24 National Chair, HFMA

39 years, 3 Chapters, Board Member since 2017











"If something cannot go on forever, it will stop."


- Herbert Stein



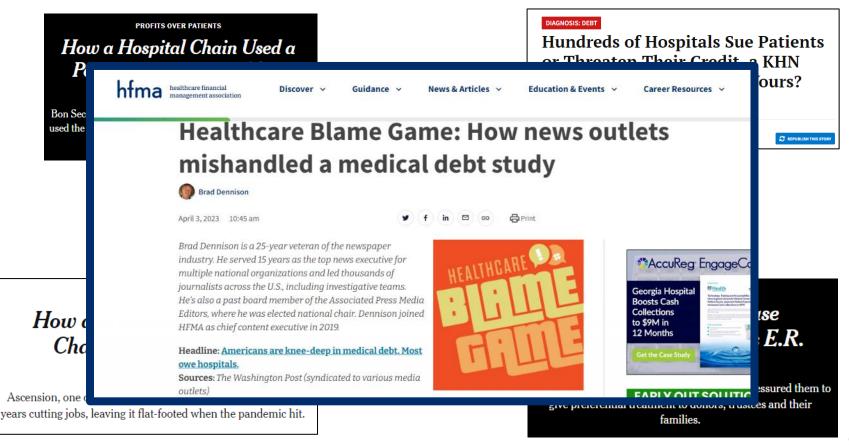
Losing the Battle for Hearts and Minds

DIAGNOSIS: DEBT PROFITS OVER PATIENTS Hundreds of Hospitals Sue Patients How a Hospital Chain Used a or Threaten Their Credit, a KHN Poor Neighborhood to Turn **Investigation Finds. Does Yours?** Huge Profits Bon Secours Mercy Health, a major nonprofit health system, used the poverty of Richmond Community Hospital's patients C REPUBLISH THIS STOR to tap into a lucrative feder THE WALL STREET JOURNAL SIGNIN **Big Nonprofit Hospitals Expand in Wealthier Areas, Shun** Poorer Ones OVER PATIENTS PROFITS OVER PATIEN Despite lucrative tax breaks for serving needy communities, many large systems focus growth on higher-'Major Trustee, Please How a Sprawling Hospital Prioritize': How NYU's E.R. Chain Ignited Its Own **Favors the Rich Staffing Crisis** Dozens of doctors said the nonprofit hospital pressured them to Ascension, one of the country's largest health systems, spent give preferential treatment to donors, trustees and their years cutting jobs, leaving it flat-footed when the pandemic hit. families.

Losing the Battle for Hearts and Minds



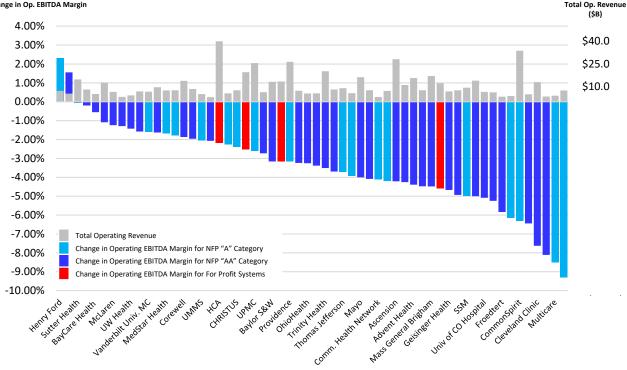
Losing the Battle for Hearts and Minds



Collapsing Health System Margins....

Change in Operating EBITDA Margin for the Twelve-Month Period Ended December 31, 2021 and 2022 for Health Systems with more than \$3 Billion in Revenue

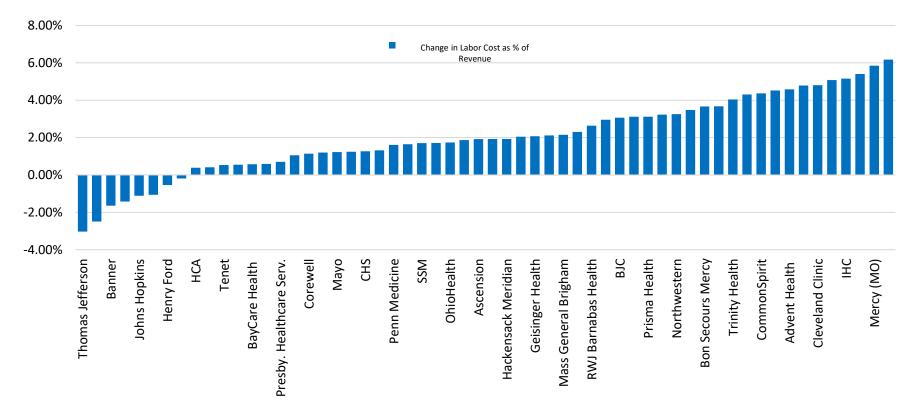
Change in Op. EBITDA Margin



- Total operating revenues increased an average of 4.0% Y-o-Y from the 12 month period ended December 2021 to December 2022
- On average, large health systems EBIDA margins declined by 3.4% for the comparative 12 month periods ended December 2021 and December 2022
- This decline in operating performance was observed across the board

....and Labor Cost Pressure

Change in Labor Cost as % of Revenue for the Twelve-Month Periods Ended December 31, 2021 and 2022



Healthcare's Negative Productivity



Sources: Bureau of Economic Analysis, Bureau of Labor Statistics and McKinsey analysis

11 HFMA | TITLE

Hope from medical science

- mRNA Vaccinology for cancer and viruses
- Delaying Type 1 Diabetes: monoclonal antibody Teplizumab
- Human Genome Mapping Completed
- Cellular Senescence: cure for aging and age-related diseases like cancer, diabetes, cardiovascular disease
- Extracellular Vesicles: new delivery vehicle for biologics
- Breakthrough diagnostics



Hope from data science

- Healthcare sector generates 30% of global data and is growing
- Truveta: clinical data sets for trials
- Nference: utility to transform decades of unstructured EMR data to power diagnostics and treatments
- Culmination: an Intermountain Health company that provides omics-level data
- ChatGPT: the age of Human-Machine collaboration?



Hope from innovation and disruption



www.goforward.com



www.onemedical.com



Voices of innovation: New models needed?

DAVID JOHNSON

hfma

The end of traditional nonprofit healthcare business models?

DECEMBER 21, 2022



@4sightHealth.com

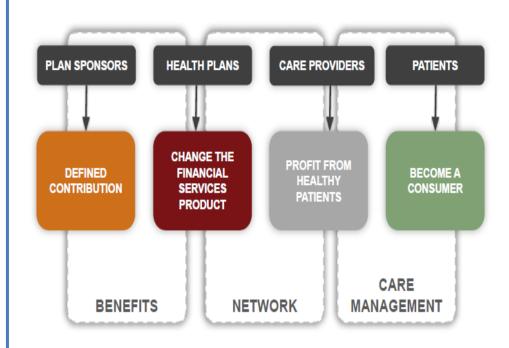
hat is going on with nonprofit health systems? I recently gave a keynote address to an investor forum that included CEOs from roughly a dozen nonprofit health systems. We dug into the structural and environmental challenges confronting their organizations.

When queried, over half the CEOs admitted that their asset-heavy business models were not sustainable. Most agreed that their operations required a major overhaul to remain competitive. Houston, we have a problem!

All hospitals are under pressure. Many will close. Consolidation will continue. Here's the scary part. The old solutions of jacking up treatment volumes and commercial payment rates aren't working. Evidence of business model failure abounds. A fiscal storm is raging.

RED-INK STORM ON THE HORIZON Nonprofit health systems are bleeding red ink. The exhibit below documents operating losses and margins for five prominent health

systems. These figures capture the most recently reported financial data. Two are for the full 2022 fiscal year. The other three capture 2022 performance through the third fiscal reporting period. Any way you cut it, the losses are staggering.

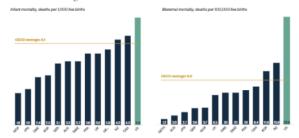


So much room for improvement

Percent of GDP spent on health. 1980-2021* 2021 data for latest available year)*; 200 AUS: 10.6%* CAN: 117% 18.0 FRA: 12.4% 16.0 GER: 12.8% 14.0 JPN: 11.9%* KOR: 8.8% 12.0 NETH: 11.2% 10.0 NZ:9.7%* 8.0 NOR: 10.1% SWE:114% SWIZ: 11.8%* 4.0 UK:11.9% 2.0 US: 178% n OECD average: 9.6%

The U.S. is a world outlier when it comes to health care spending.

The U.S. has the highest rate of infant and maternal deaths.



Notes: Infant mortality raises reflect no minimum threathold or gestadion period or birthwedgill, Infant mortality 2021 data for FRA.and SMI2, 2020 data for AUG, CAA, GER, JFN, KOR, NETH, NOR, XBM, LIX, 2001 data for NZ. Mediensia mortality 2020 data for AUG, CAA, GER, JFN, KOR, NOR, MCTM, KOR, MCTM, KOR, SMIE, and LIX, 2019 data for SMI2, 2019 data for SMI2, 2019 data for AUG, CAA, GER, JFN, KOR, NETH, KOR, SMIE, MOR, SMIE, And LIX, 2019 data for SMI2, 2019 data for SMI2, 2019 data for SMI2, 2019 data for MCZ, 2017 data for UR; 2019 data for SMI2, 2019 data

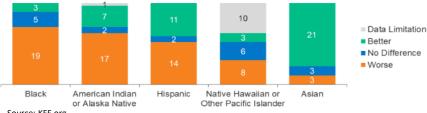
Data: GEED Health Statistics 2022.

htma

Source: Mutries Z. Gurpia, Evan D. Gurman, and Reginated D. Williams II, LLG. Health Care from a Global Perspective, 2022: Accelerating Epending, Worsening Outcomes (Commonwealth Fund, Jan. 2020), https://doi.org/10.2009/thdp-gc74

People of Color Fare Worse than their White Counterparts Across Many Measures of Health Status

Number of health status measures for which group fared better, the same, or worse compared to White counterparts:



Source: KFF.org

People of color face longstanding disparities in health coverage.

Uninsured Rates for the Nonelderly Population by Race and Ethnicity, 2010-2019



"It's not necessary to change. Survival isn't mandatory."

– W. Edwards Deming

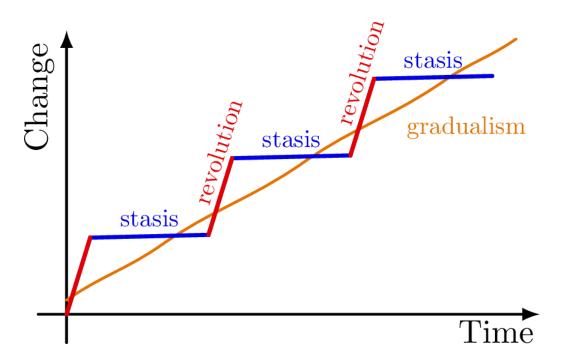




Our mission: "To lead the financial management of healthcare."



Punctuated equilibrium



Evolutionary development in systems is marked by isolated episodes of rapid speciation between long periods of little or no change.





To REFLECT To CELEBRATE

To ONBOARD

To ACT



It's Time...to ACT as a national organization



- Collaborations and partnerships
- Thought leadership and advocacy
- Benchmarking and metrics
- Research
- Tools and resources
- Education and training

Collaboration and partnerships

Physician/clinical areas

- American Organization for Nursing Leadership
- National Academy of Medicine (formerly the IOM)
- Institute for Healthcare Improvement
- American Association for Physician Leadership

Health insurance plans

- America's Health Insurance Plans (AHIP)
- Alliance for Community Health Plans
- National Association of Insurance Commissioners
- Society of Actuaries

Purchaser/employer/consumer

perspective

- Catalyst for Payment Reform
- Community Catalyst
- Leapfrog Group
- National Alliance of Healthcare Purchaser Coalitions

Hospital and health systems

- American Hospital Association
- Association of American Medical Colleges
- Catholic Health Association of the U.S.
- Federation of American Health Systems
- National Rural Health Association

Standard-setting bodies

- Financial Accounting Standards Board
- Governmental Accounting Standards Board

Regulatory agencies

- Centers for Medicare & Medicaid Services
- Department of Health and Human Services
- Internal Revenue Service
- Department of Treasury

Collaboration and Partnerships: Academic

- Boise State University: Master Degree Program
- Carnegie Mellon University: Health finance in Master of Medical Management for Physicians, plus multiple undergrad courses in health finance.
- Case Western: Senior Nurse Executive Fellowship program
- University of Iowa: Healthcare Business Leadership for Pharmacy and Dental Fellows



Thought Leadership Retreat



A REPORT FROM HFMA'S 14TH ANNUAL THOUGHT LEADERSHIP RETREAT

10 Building Blocks of Cost-Effective Health

NINERRESHWEN American Organization for Nursing Leadership LEADERSHIP





A REPORT FROM HFMA's 15TH ANNUAL THOUGHT LEADERSHIP RETREAT

10 Steps Toward Health Equity







A REPORT FROM HFMA's 2023 SPRING THOUGHT LEADERSHIP RETREAT

IN PARTNERSHE WIT

10 Vital Responses to Healthcare Disruption





www. hfma.org/guidance/

IN PARTNERSHIP WITH

HFMA's Principles and Practices Board: The Industry's Source of Truth



"Financial statements, tax/information returns, and Medicare cost reports are key information sources for the healthcare industry, but many times they convey seemingly contradictory information, which creates confusion for both management and external stakeholders."



Data + Insights

HFMA Member Value Tools and Services:

Salary + Compensation Data

HFMA's Compensation Report, based on 2021-2022 data outlined average compensation metrics from across a number of healthcare finance industry titles.

Consumerism Maturity Model

Use the consumer maturity calculator to learn whether your organization's consumer maturity level is consumercentric, emerging, initiating, or undeveloped.

Peer Review

Products, services, and ROI calculators that have been evaluated by qualified professionals like you for quality, technical support, customer service, and value—all things you look for as you make purchasing decisions.

HFMA Outlook Trends Surveys

Each quarter, HFMA surveys its members on important trends including net patient revenue, staffing, cost of care, and technology implementation. Over time, HFMA's Outlook Survey offers a view into the future of healthcare finance to help you make more informed and relevant decisions.





Powered by Guidehouse

https://www.hfma.org/data-and-insights/

Revenue Cycle Conference

February 28 - March 1 San Diego

State of States

htma

See You Next Year!

Annual Conference

hfma *June 24–27, Las Vegas* Mandalay Bay Resort & Casino

Las Vegas DOUBLE DOWNOW COST-EFFECTIVE HEALTH

It's Time...to ACT as individuals



- BOLO for innovations or results in service to CEoH
- Join the conversations to advance the cause
- Share your thoughts on coming attractions and new initiatives

Leadership Lesson: Run to the Sound of the Guns



Admiral William H. McRaven (US Navy Retired)

- Commander, U.S. Special Ops Command
- Responsible for planning Bin Laden operation
- Navy Seal the "Bullfrog"
- Chancellor, Univ. of Texas at Austin
- "Make Your Bed"





hfma.org